How do I use the offline mode in the mobile application?

help.fracttal.com/hc/en-us/articles/25290297208461-How-do-I-use-the-offline-mode-in-the-mobile-application

Fracttal One has the ability to access the offline mode manually from the mobile application. This functionality is primarily intended to provide a practical and effective solution to maintain business continuity, even in environments where connectivity is limited, without the need to activate airplane mode or completely disconnect the internet connection.

This functionality allows users to attend to Work Orders (WO) with complete confidence, eliminating the fear of information loss due to possible desynchronizations between the application and the web.

To access the offline mode manually, follow these steps:

1. enter the main menu of the mobile app.







Desde - Hasta

2024-05-18 / 2024-06-18







94

OTs en Proceso

11

OTs en Revisión

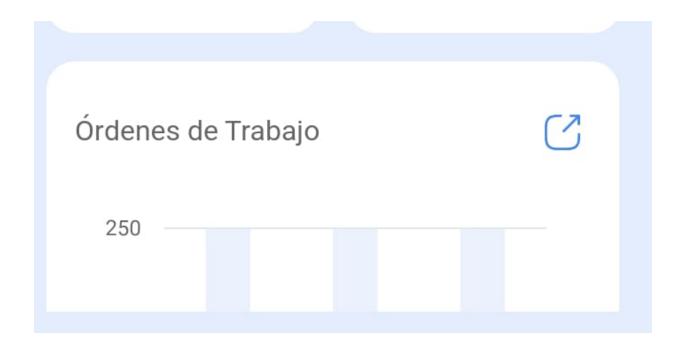
55⁶

OTs Finalizadas

5

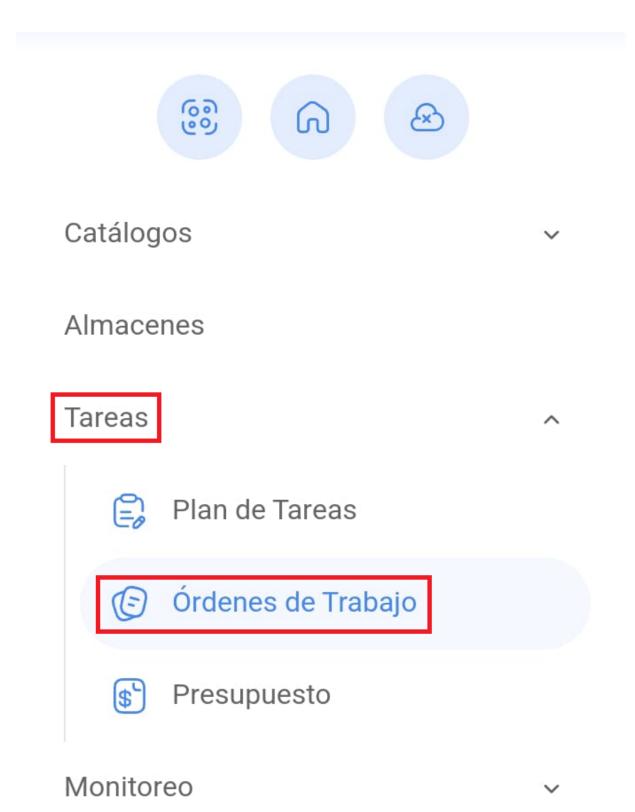
C

Tareas Pendientes con Atraso



2. Enter the Tasks > Work Orders module.



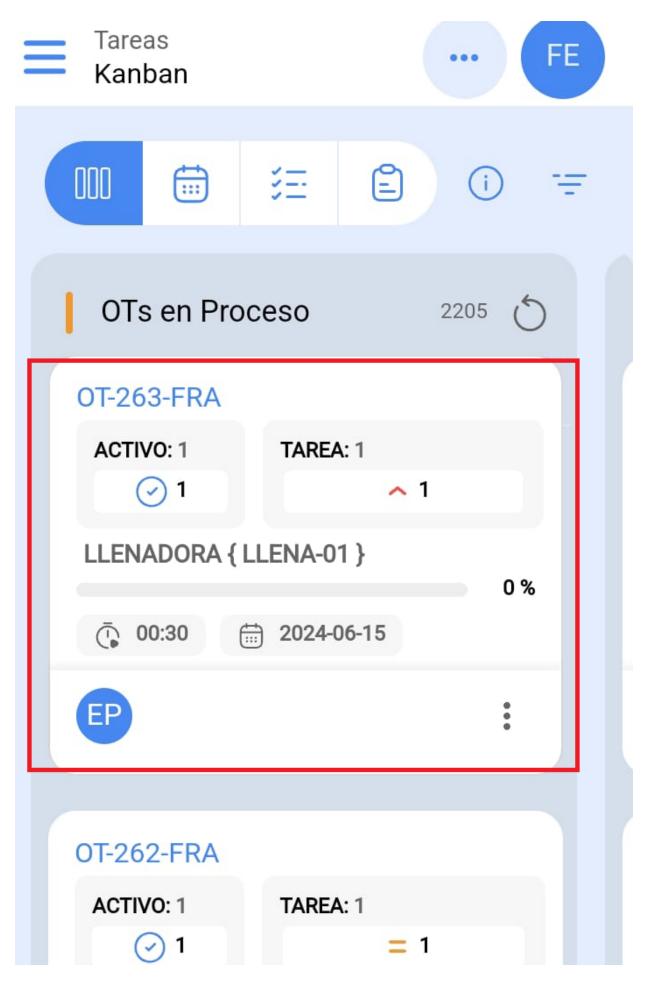


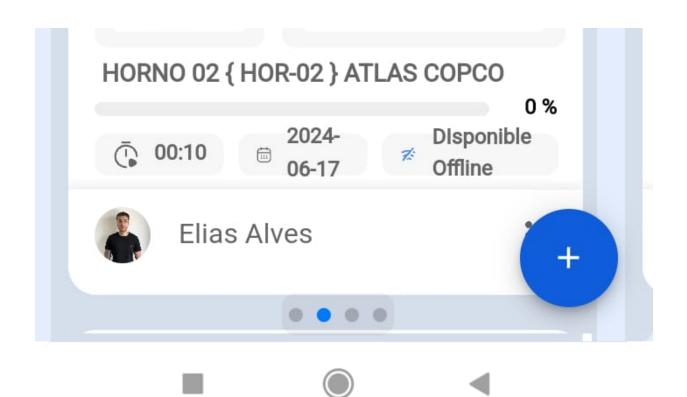
Automatizador

Inteligencia de Negocio

Disco Virtual

3. Select the TO you want to work in Offline mode.	



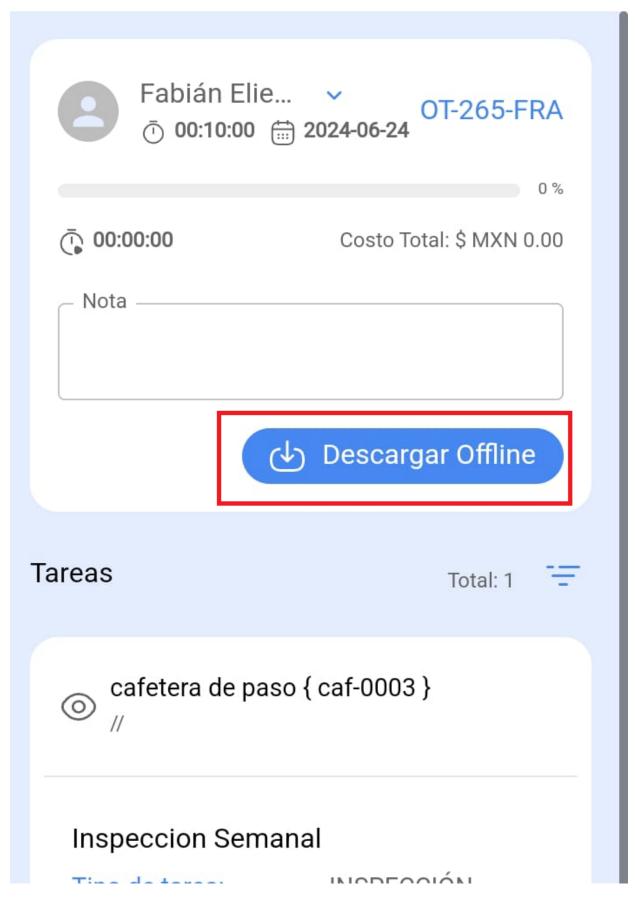


4. click on "Download Offline".

Orden de Trabajo

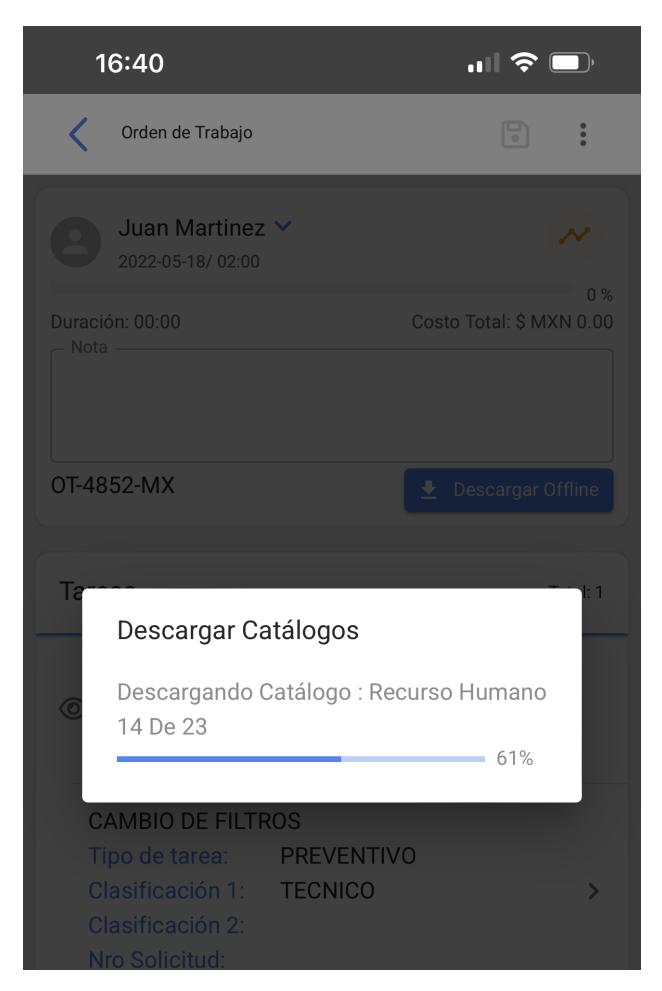



0



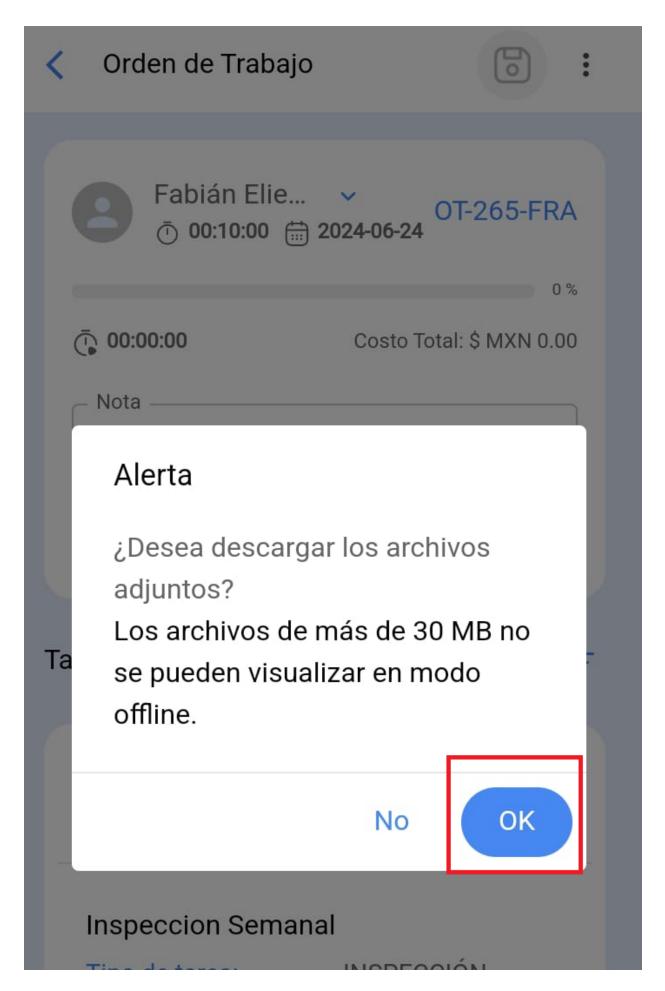
Clasificación 1:
Clasificación 2:
Nro Solicitud:
Fecha Programada: 2024-06-24
Duración estimada: 00:10:00

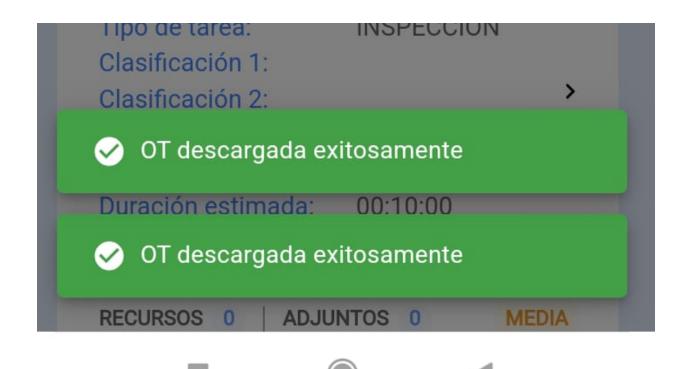
Then, it will start downloading all the information from the selected TO to our mobile device momentarily (while working offline).





6. Additionally, it will ask us if we want to download the attached files.









Monitoreo

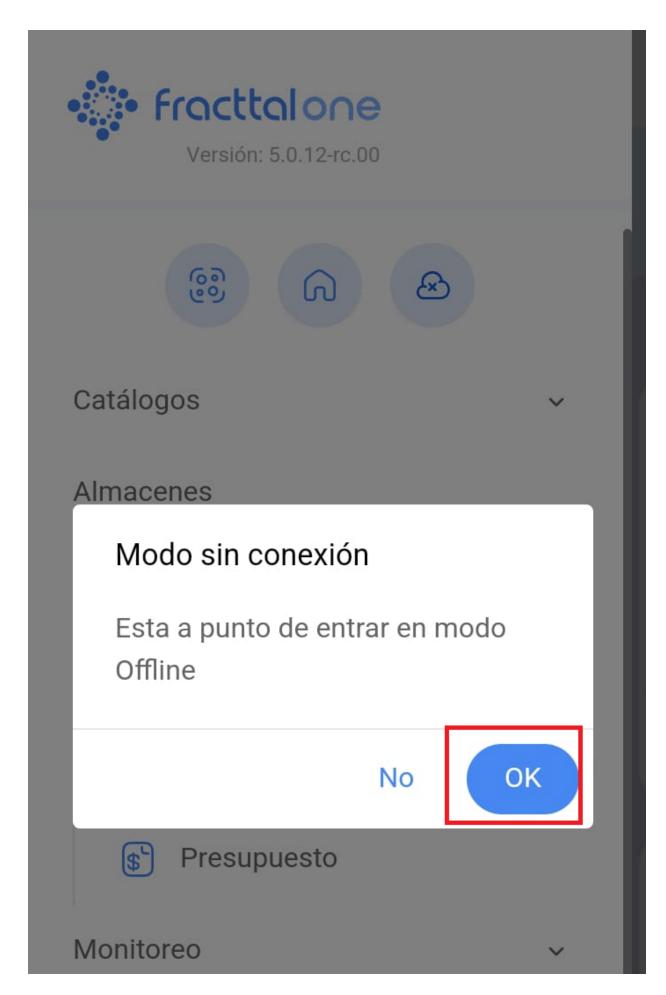
60 Catálogos Almacenes Tareas Plan de Tareas Órdenes de Trabajo Presupuesto

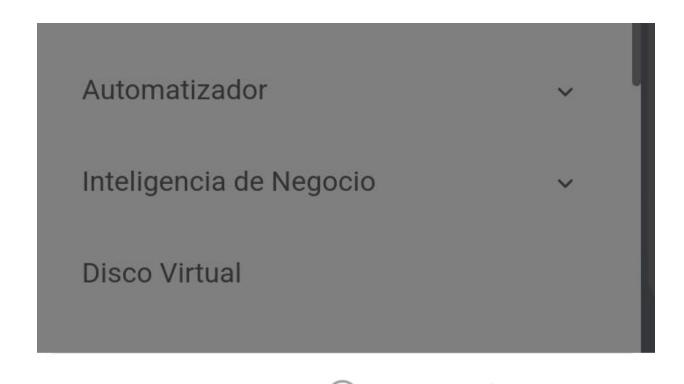
Automatizador

Inteligencia de Negocio

Disco Virtual

8. We confirm





9. Then we get an affirmation message





Modo sin conexión

Ayuda en línea



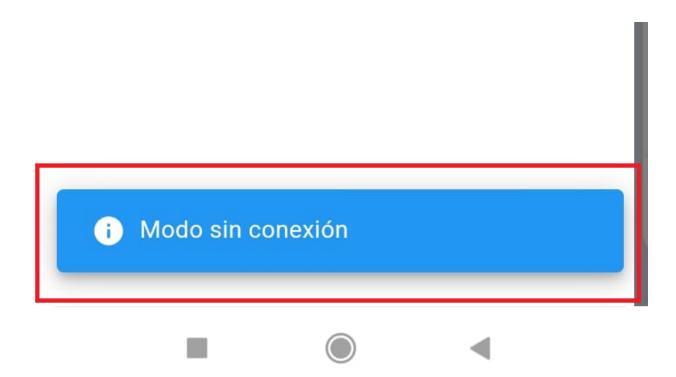
Soporte



Crear ticket

Commit: 14c32bd

BuiltTime: 2024-06-06 18:06



10. Once you are in offline mode, access the corresponding Work Order (WO) and complete the assigned tasks. Once you have completed these tasks, return to the start of the task. At this point, the system will ask for your confirmation to send the WO for review. At this stage, the WO can be reviewed, signed and accepted as usual.



Clasificación 1: ELECTROMECA
Clasificación 2:
Nro Solicitud:
Fecha Programada: 2024-06-10
Duración estimada: 00:00:39

Completado

RECURSOS 0 | ADJUNTOS 1 ALTA







Modo sin conexión

Ayuda en línea



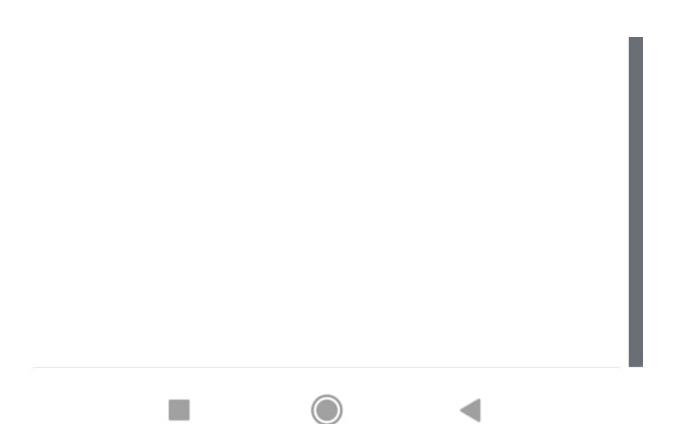
Soporte



Crear ticket

Commit: 14c32bd

BuiltTime: 2024-06-06 18:06



12. Then click on ok.



Versión: 5.0.12-rc.00



Modo sin conexión


Ayuda en línea

Alerta

¿Desea sincronizar todos los datos de las OT guardados offline?

No





Once you confirm the action, an image will be displayed that will include the Folio corresponding to your Work Order (WO), accompanied by the message "Successfully synchronized".

