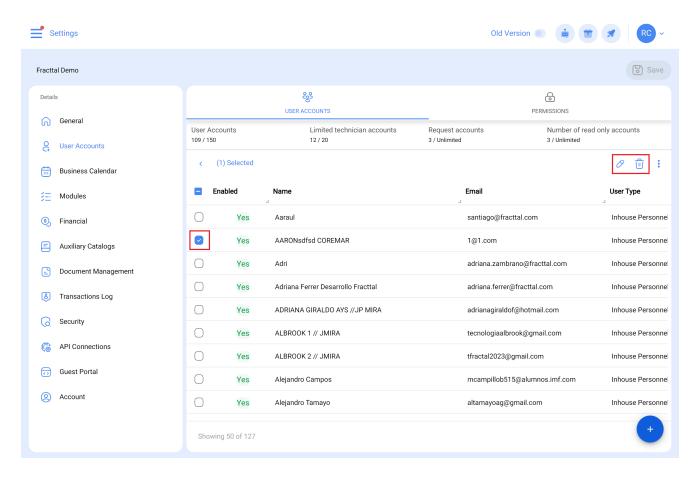
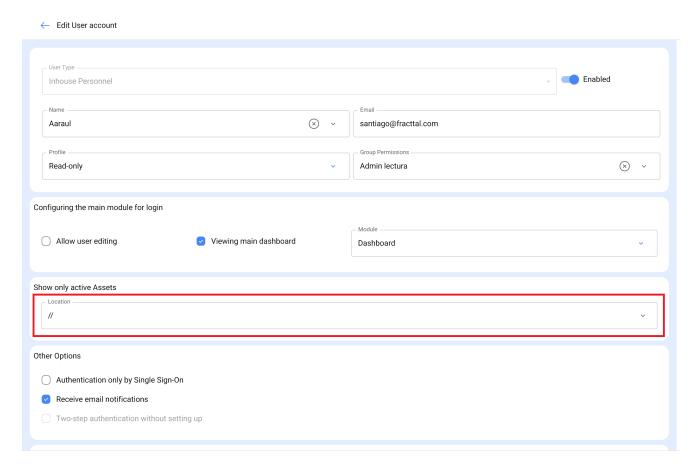
## How to localize a user account?

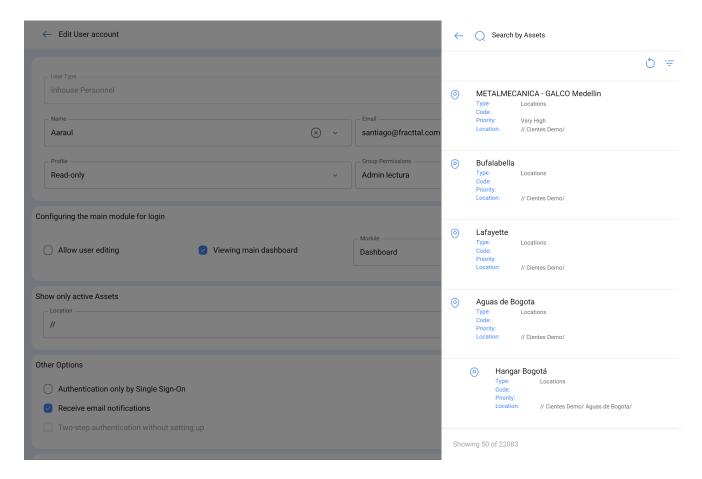
help2.fracttal.com/hc/en-us/articles/24929813465997-How-to-localize-a-user-account

To localize a user account, select the profile that you want to edit and click on the location option.





Options will be displayed according to the locations previously created in the assets module, where you can localize the account in question.



Click on the save button at the upper left of the window to register the changes.

**Note:** Once the location assets have been created in the assets module, user accounts can be localized to those locations. Keep in mind that localized accounts have certain viewing restrictions because since they're localized, they can only view data in hierarchical levels below where they are localized.