# **UTC Time Zone**

help.fracttal.com/hc/en-us/articles/24916719037709-UTC-Time-Zone

Fracttal One uses time zones supported by IBM and verified with ISO 8601 to ensure accuracy in asset and task management.

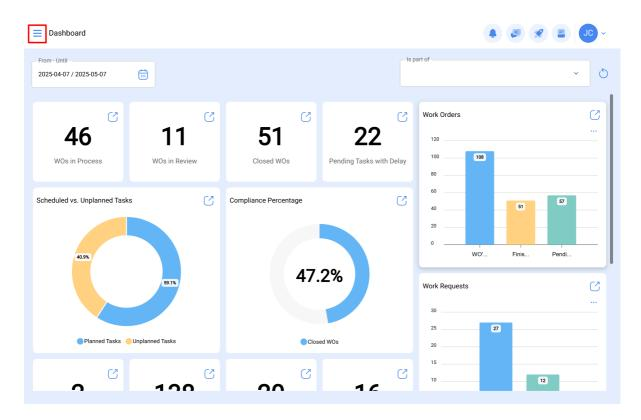
The platform allows users to customize their time zone according to a provided list. This setting is essential to ensure that the scheduled task dates are calculated correctly and to avoid errors in task creation.

Selecting the appropriate time zone for individual needs ensures accuracy in asset and task management, taking into account different locations and time zones.

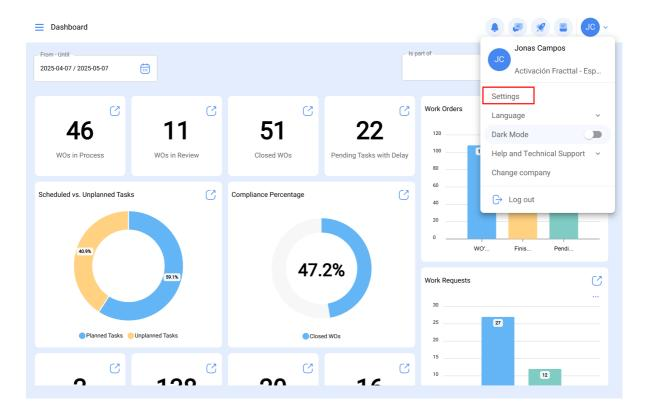
#### TIME ZONE 2025

#### How to set the time zone from the configuration module?

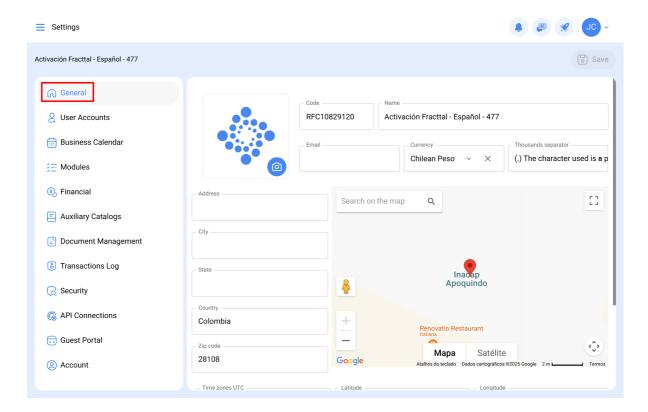
1. At the top right, click on the menu where your name appears.



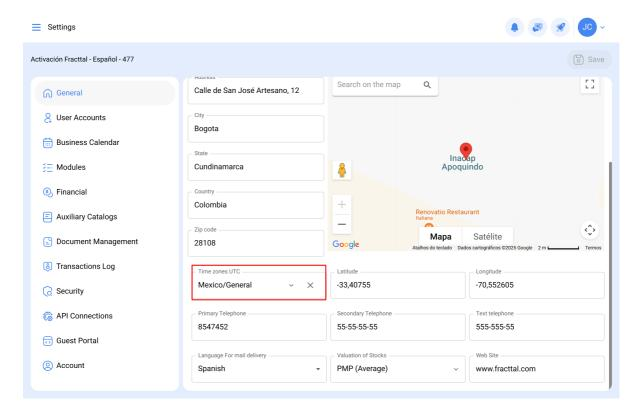
## 2. Click on "Settings".



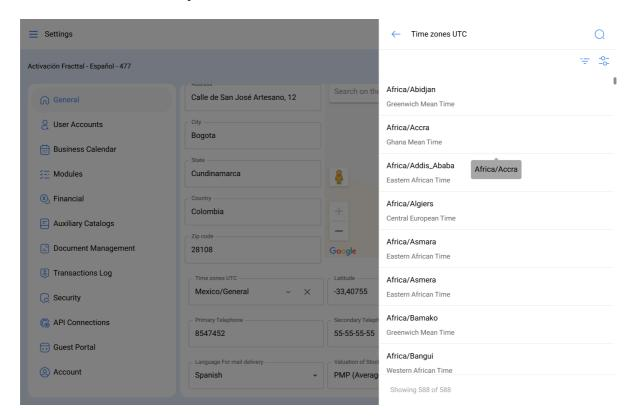
3. On the left side, click on "General".



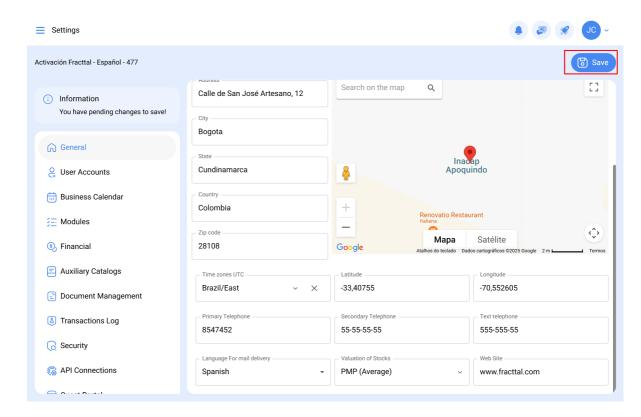
4. Click on "UTC time zones".



5. Select the time zone of your interest.



### 6. Save the changes.



**Note:** When modifying or editing the "Work Calendar" or the "UTC Time Zone" from the configuration module, all rescheduled dates for pending tasks will be reset by the system. By default, they will revert to the originally calculated date for each pending task.

