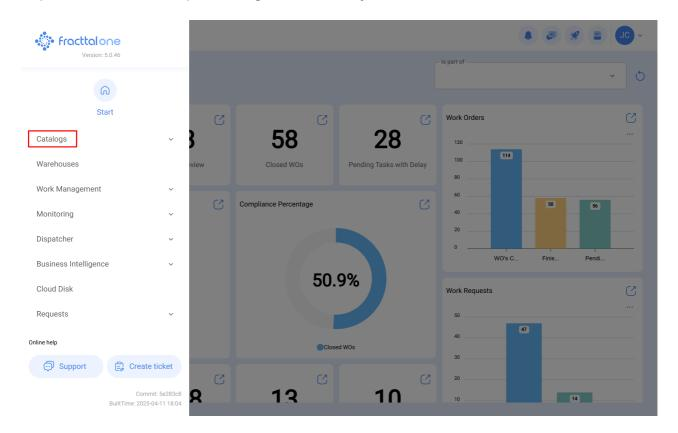
Assets

help.fracttal.com/hc/en-us/articles/25194685516813-Assets

This Module will allow the user to register and keep track of all the physical assets on the platform. Physical Assets are defined as any set of tangible resources that have current or potential value to help meet organizational objectives.



Asset types

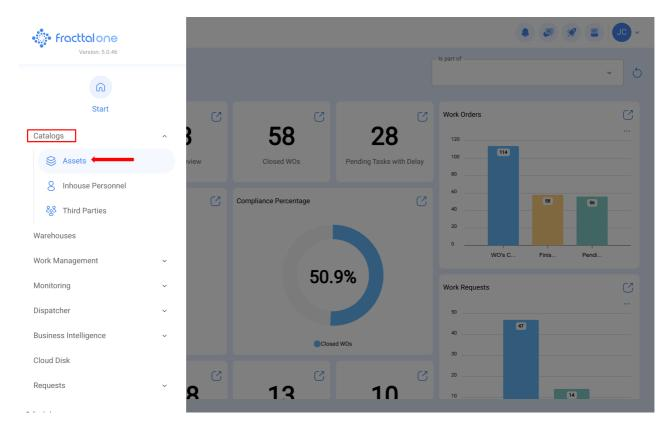
In Fracttal, assets are mainly classified in 5 different Asset Types, which are as follows:

- Facilities (locations)
- Equipment
- Tools
- Spare Parts
- Digitals
- Maps

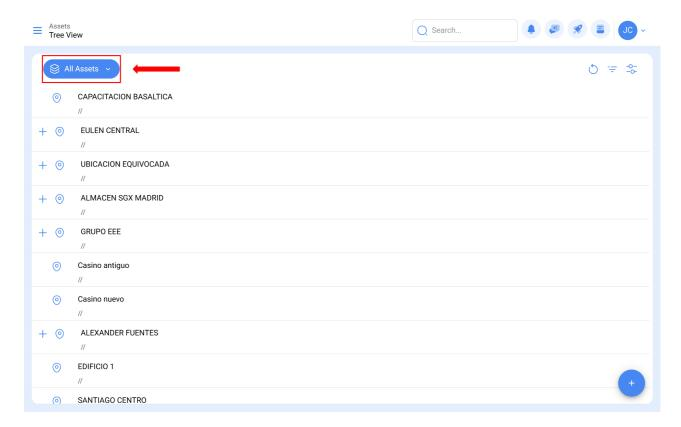
How to access the different asset type views?

To access the asset type views:

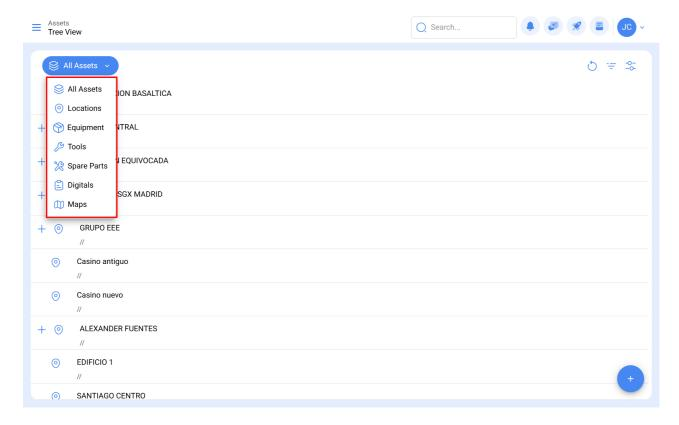
- 1. Select the "Catalogs".
- 2. Click on "Assets".



3. Next, a new window will open, open the "All Assets" drop-down menu.



4. Finally, select the type of asset you want to view.



The different types of Asset Views are:

- All Assets (Asset tree view)
- Facilities (List view of facilities)
- Equipment (List view of equipment)
- Tools (List view of tools)
- Spare Parts (list view of spare parts)
- Digitals
- Maps