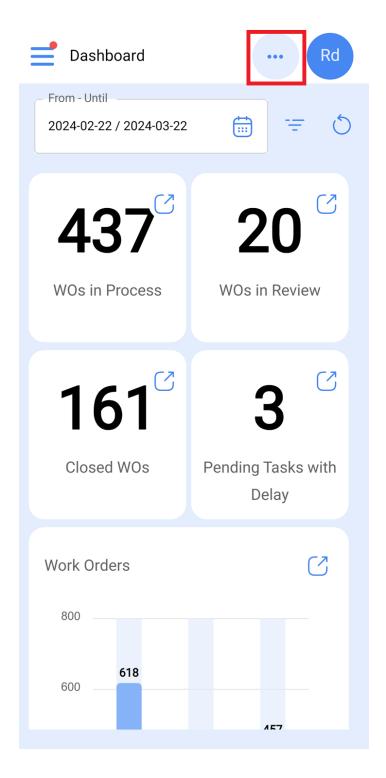
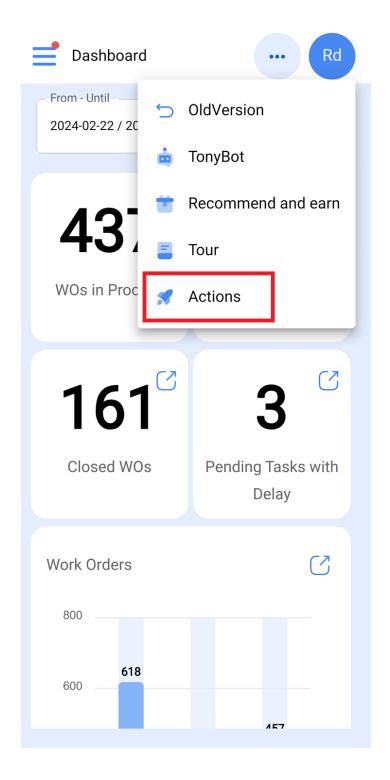
Quick actions from a mobile device.

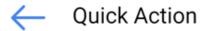
help.fracttal.com/hc/en-us/articles/25290550757005-Quick-actions-from-a-mobile-device

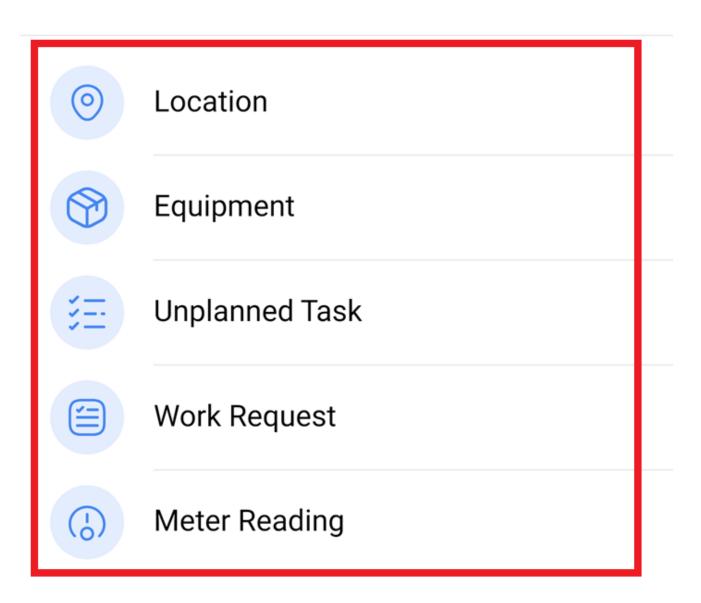
To begin using our quick actions from a mobile device, we must click on the dots that appear on the top right of the main screen that will open a menu with the actions option.

It will the open a window with the different quick actions that can be done from this option.





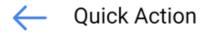




Each option is detailed below:

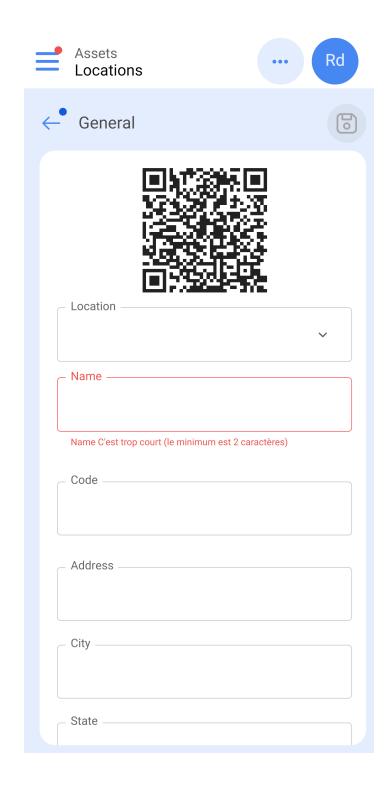
Location

Will open a blank location tab for us to upload a new one.





- Equipment
- Unplanned Task
- Work Request
- () Meter Reading

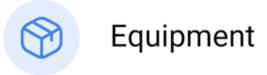


Equipment

Will open a blank location tab for us to upload a new one.



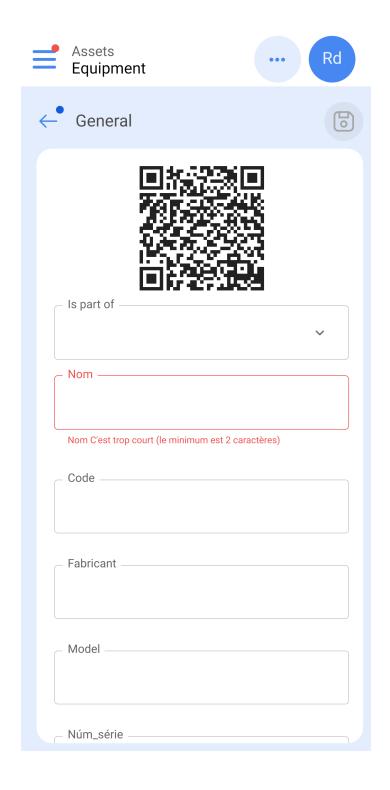




Unplanned Task

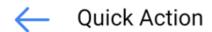
Work Request

(b) Meter Reading



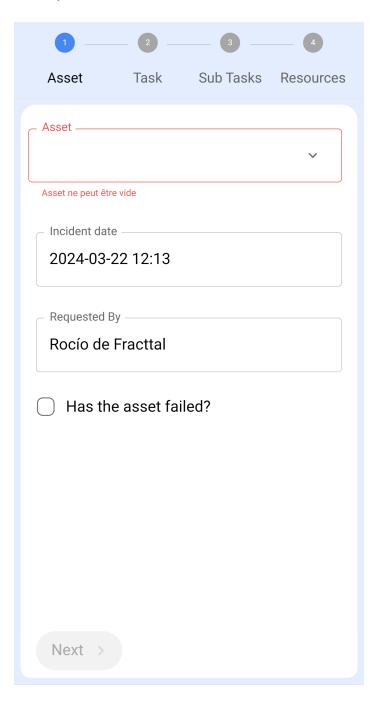
Unplanned Task

Will open our option that allows us to generate unplanned tasks directly from that section.



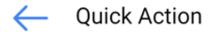
- O Location
- Equipment
- Unplanned Task
- Work Request
- (b) Meter Reading

Non Scheduled Tasks



Work request

Will open a blank request tab for us to generate one from this section.



- OLocation
- Equipment
- Unplanned Task
- Work Request
- (b) Meter Reading



Meter Reading

Will take us to a window where we will select the equipment and meter for which we want to update information.



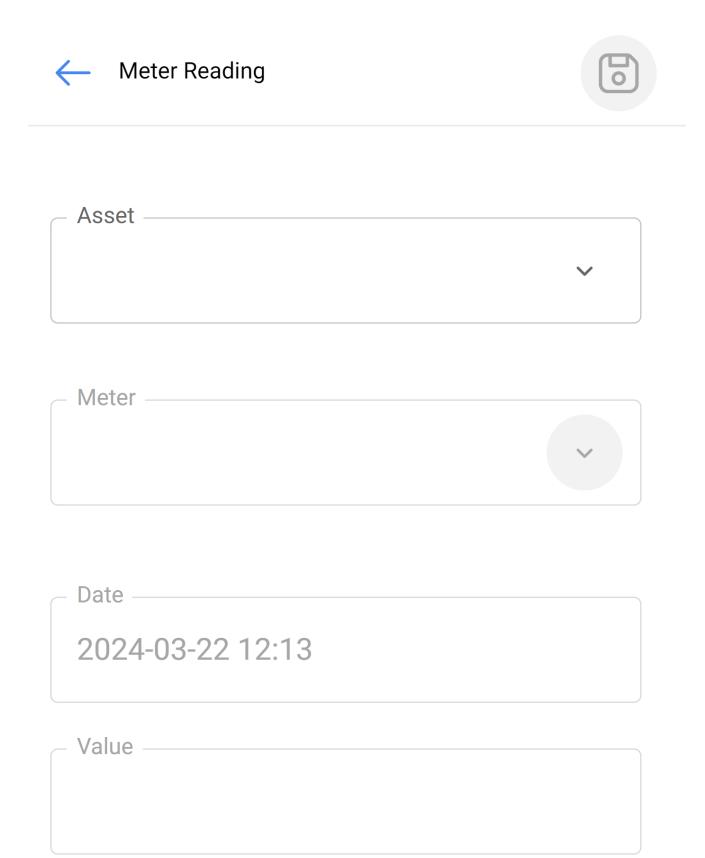


Equipment

Unplanned Task

Work Request

(Meter Reading

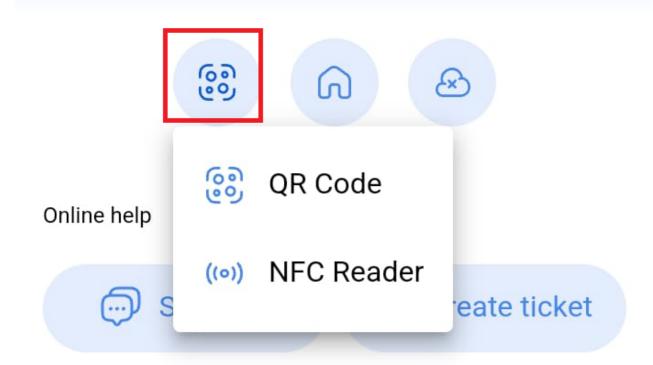


QR code and NFC Reader

Lastly, this action will activate the scanning and NFC card reading function.



Version: 5.0.26



Commit: 710dc11

BuiltTime: 2024-10-10 09:10

